# Medium Structural Collapse Operations: Tools

Student Manual

Technical Rescue 01-04-0057 (Rev. 06/07)



Office of Homeland Security James W. McMahon, Director 1220 Washington Avenue State Office Campus Building 7A Suite 710 Albany, NY 12242 Governor David A. Paterson State of New York





New York State Department of State Office of Fire Prevention and Control Floyd A. Madison State Fire Administrator 99 Washington Avenue, Suite 500 Albany, NY 12231-0001

	(©	$\in$

# Medium Structural Collapse Operations:

### **TOOLS**

# Types of power used by tools

- Electric
- Fuel
- Pneumatic (air powered )
  - Hydraulic
- Gas (compressed gas)
- Hand Tools

#### **ELECTRICITY**

- IS NATURAL ENERGY
- **THREE BASIC TYPES**
- FRICTION static electricity such as lightning
- CHEMICAL REACTION batteries, a temporary supply
  - MAGNETISM normal use, the magnet must be turned to produce

#### ELECTRICAL CIRCUIT

- HAS TO HAVE 4 COMPONENTS
   OR THE CIRCUIT WILL FAIL
  - A SOURCE generator, battery
    - \* A PATH OUT hot wire leg
- RESISTANCE light bulb, heater
  - A PATH BACK return wire

#### AMPS & VOLTS

AMPS - THE AMOUNT OF CURRENT THE TOOL DRAWS

VOLTS - THE FORCE THAT PUSHES THE ELECTRICITY THROUGH THE WIRE

#### WATTS

AMPS X VOLTS = WATTS

a unit of power; the power required to do work at the rate of 1 joule per second, which is equal to the power dissipated in an electric circuit in which a potential difference of 1 volt causes a current of 1 ampere to flow

### Types of Tool Motors Induction Universal TOOL BURNOUT **EXTENSION CORD TOO** LONG **WIRE SIZE TOOL SMALL** (larger the number, smaller the wire) **DUST BUILD UP ON VENTS** AND PARTS MOST COMMON CAUSE OF **ELECTRIC MOTOR FAILURE** IS FIEAT MAIN CAUSE OF HEAT **BUILDUP IN MOTORS IS RUNNING THE TOOL WITH**

**REDUCED VOLTAGE** 

#### EXTENSION CORDS

TOOL AMPS	EX	TEN	SIO	N CO	RD
	25'	50*	751	100	150
0-5	16	16	16	14	12
5-8	16	16	16	14	10
8-12	14	14	12	12	_
12-15	12	12	10	10	-

### Types of Plugs

- Firepower
- 3 Prong Twist
- 2 Prong Twist
- Conventional 3 Prong
- Conventional 2 prong

#### Power Supply


- Large Generators
- Portable generators
- Apparatus electric converters

### Phase


- Single Phase
- Triple Phase
- Portable Generators


#### **Electric Powered**


## TOOLS





























<del></del>	









# Battery Powered TOOLS














Fuel Powered	
TOOLS	10












































# Pneumatic Powered TOOLS





































Hydraulic Powered	
TOOLS	





















# Compressed Gas Powered TOOLS










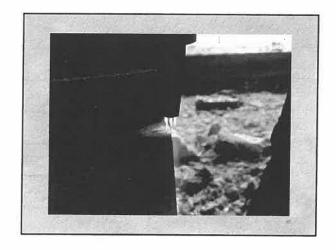

































































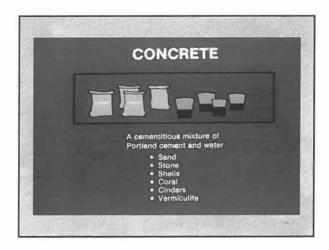
Hand Powere	ed
TOOLS	





# CONCRETE Breaching and Breaking

## Properties of Concrete



	C	ONCRE	TE	
	Conventional		Frestressed	
	Plain	Reinforced	Pretensioned	Posttensione
Cast in place	Х	X		X
Precast	X	X	Х	

## Types of Concrete


- Cast in place
- Pre-cast
- Reinforced
- Pre-stressed
- Pre-tensioned
- · Post-tensioned

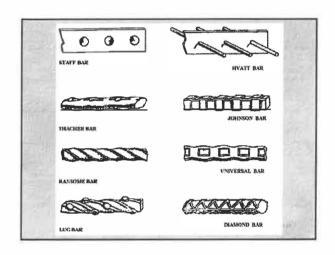
## Rebar Placement

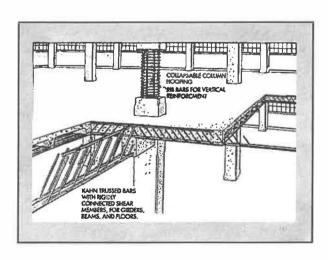
- Walls
- One way slabs
- Pan joists
- Two way slabs
- · Beams & Girders
- · Columns

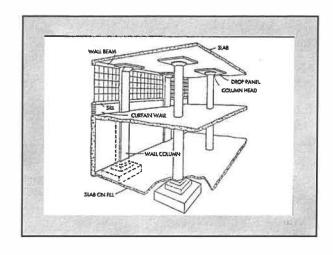
## Rebar Sizes Size Diameter #4 0.500 Rebar Placement Top Steel Bottom Steel

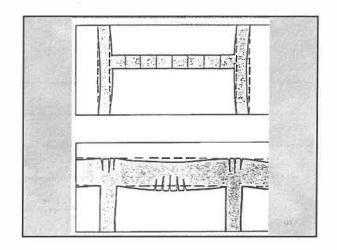
-		
٠.		
-		 
-		
-		
-		
-		
-		
-		
9		_
-		
-		_
-		_
-		_
-		_
-		_
-		_
-		_
-		_
-		_
-		_
-		_
-		_
-		_
-		_
		_
		_
-		_
		_
		_
		_
		_

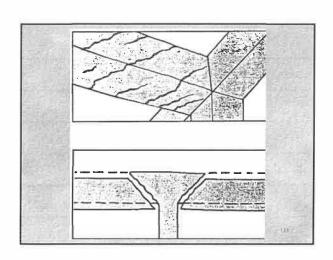










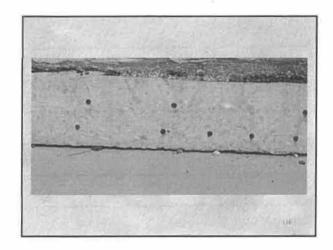
















# Tensioning Cables Pre-Stressed Concrete




PRET	ENSION CON	CRETE
Step 1	Tension	Cable Tendor
L.	Form	
Step 2		
	Concrete	
Step 3		
Tonas .	Precast, Pretensioned beam	SALARAS.














## **Breaching Concrete**

- Relief Cuts
- Bevel Cuts
- Stitch Cuts
- Bolting
- Wetting
- Cutting & Burning


**Cutting Tools** 


**Breaking Tools** 














# Safety Issues ? Safety

## Lifting and Moving

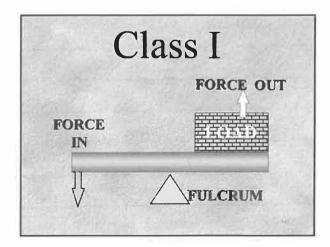
Mechanical Advantage

## Simple

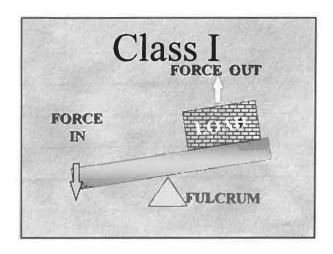
## Machines

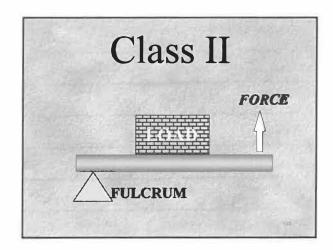
## Levers

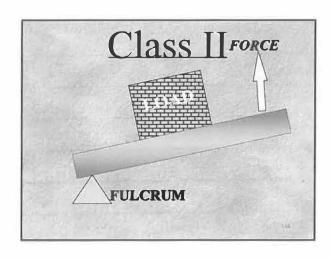
- Class I
- Class II
- Class III




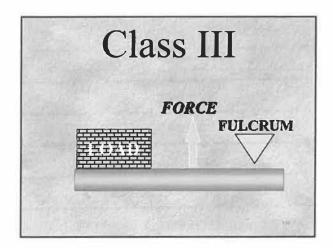
- 1	_
71	

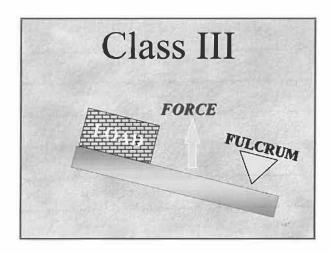


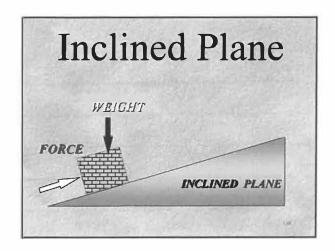











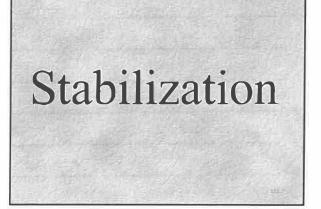


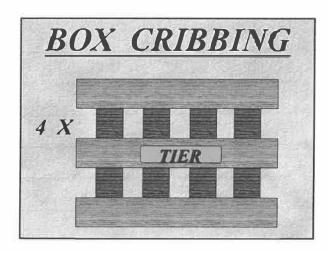













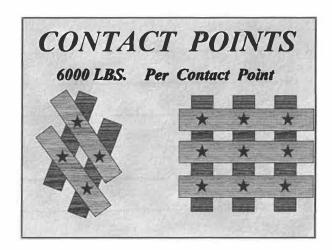
### RULES of THUMB

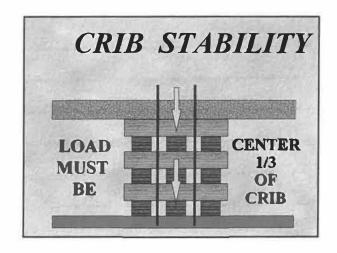
Overlap Ends the Width of the Material

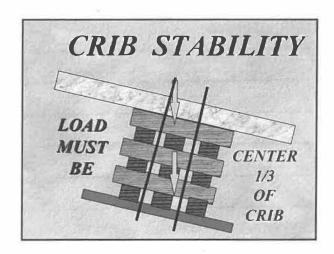
3 Times the Height to the Width

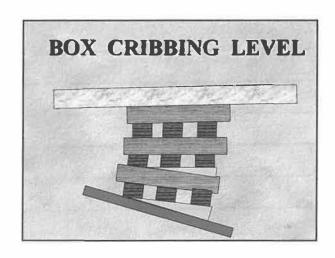
Over 3 Feet High Can Use Other
Shoring Methods




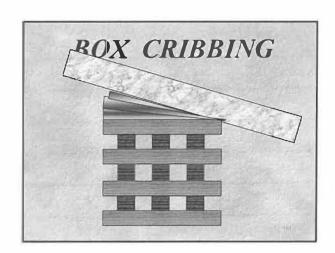


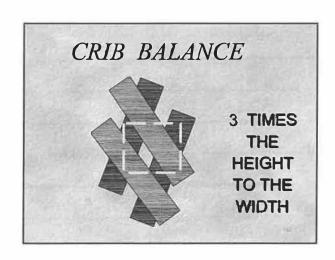












# THE

GR.				

Organization:		
i-amsN		

### Please remember to:

Enter into the discussion enthusiastically.
Give freely of your experience.
Keep confidences and assume others will, too.
Confine your discussion to the topic.
Listen alertly and take accurate notes.
Provide constructive feedback.
Appreciate the other person's point of view.
Practice learned skills on the job.
Be prompt and regular in attendance.

		1